# M40A Series



# 40W 4:1 Regulated Single & Dual output

### **Features**

- Wide 4:1 Input Range
- Full SMD Technology
- 1600 VDC Isolation
- Efficiency up to 92%
- -40 ~85°C Operation Temperature Range
- Adjustable Output Voltage
- Remote On/Off Control (CTRL)
- Continuous Short Circuit Protection
- Over Current Protection
- Over Voltage Protection
- Over Temperature Protection
- Soft Start



CE

The M40A series is a family of cost effective 40W single & dual output DC-DC converters. These converters combine nickle-coated copper package in a 2"x2" case with high performance features such as Active Clamp Technology, continuous short circuit protection with automatic restart and tight line / load regulation. Devices are encapsulated using flame retardant resin. Input voltages of 24 and 48 with output voltage of 3.3, 5, 12, 15, ±12, ±15Vdc. High performance features include high efficiency operation up to 92% and output voltage accuracy of ±1% maximum.

ALL SPECIFICATIONS ARE TYPICAL AT 25°C, NOMINAL INPUT AND FULL LOAD UNLESS OTHERWISE NOTED

OUTPUT SPECIFICATIONS	
Output Voltage Accuracy	±1%
Output Voltage Adjustability (Trim) (1)	±10%, max.
Maximum Output Current	See table
Line Regulation	±0.5%, max.
Load Regulation( Single, lo=0% to 100%)	±0.5%, max.
Load Regulation( Dual,lo=1% to 100%)	±1.0%, max.
Cross Regulation (Dual Output) (2)	±5%
Ripple&Noise (3) 3.3V&5.0V output:	50mVpk-pk, max.
Dual output:	150mVpk-pk, max.
All other output:	75mVpk-pk, max.
3.3V output	3.9V
5V output	6.2V
Over Voltage Protection 12V output	15V
( Zener diode clamp) 15V output	18V
±12V output	±15V
±15V output	±18V
Over Load Protection	130% of FL, typ.
Short Circuit Protection	Indefinite(hiccup)
	(Automatic Recovery)
Temperature Coefficient	±0.02%/°C
Capacitive Load (4)	See table
Transient Recovery Time (5)	250us, typ.
Transient Response Deviation(5)	±3%, max.

INPUT SPECIFICATIONS		
Input Voltage Range	See table	
Under Voltage Lockout		
24V Modes Module ON / OFF	8.6Vdc / 7.9Vdc, typ.	
48V Modes Module ON / OFF	17.8Vdc / 16Vdc, typ.	
Start up Time	25mS, typ.	
(Nominal Vin and constant resistive load)		
Input Filter	Pi Type	
Input Current(No-Load)	See table, typ.	
Input Current(Full-Load)	See table, max.	
Input Reflected Ripple Current(6)	20mApk-pk, typ.	
Remote On/Off (CTRL)(7)		
ON: 3.0 12Vdc or ope	en circuit	
OFF: 0 1.2Vdc or Short circuit pin2 and pin 3		
OFF idle current: 5.0 mA, typ.		

PUT AND FULL LOAD UNLESS OT	HERWISE NOTED.	
GENERAL SPECIFICATIONS	S	
Efficiency		See table, typ.
I/O Isolation Voltage(3 sec) Input/Output Case/Input & Output		1600Vdc 1600Vdc
Isolation Resistance		1000 MΩ, min.
Isolation Capacitance		2500 pF, max.
Switching frequency Humidity	270kHz, typ. 95% rel H	
Reliability Calculated MTBF(MIL-HDI	BK-217 F)	>151 khrs
Safety Standard ( design to meet )	IEC/EN 60950-1	
EMC CHARACTERISTICS		
Radiated Emissions(8)	EN55022	CLASSA
Conducted Emissions(8)	EN55022	CLASSA
ESD	EN61000-4-2	Perf. Criteria A
RS	EN61000-4-3	Perf. Criteria A
EFT(9)	EN61000-4-4	Perf. Criteria A
Surge (9)	EN61000-4-5	Perf. Criteria A
CS	EN61000-4-6	Perf. Criteria A
PFMF	EN61000-4-8	Perf. Criteria A
ENVIRONMENTAL SPECIFIC	CATIONS	
Operating Ambient Temperature		5°C(See Derating Curve) +55°C(For 100% load)
Maximum Case Temperature		105°C
Storage Temperature		-55°C ~ +125°C
Over Temperature Protection (Cas	se)	110°C, typ.
Cooling		Nature Convection

#### **ABSOLUTE SPECIFICATIONS (10)**

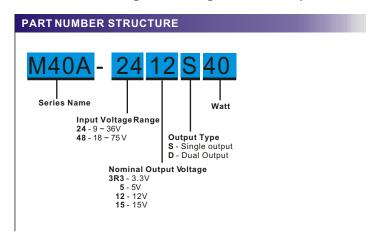
These are stress ratings. Exposure of devices to any of these conditions may adversely affect long-term reliability.

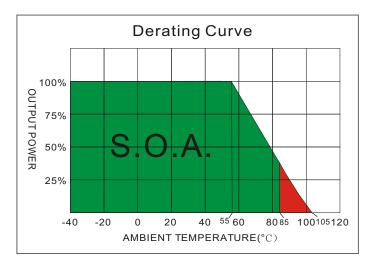
Input Surge Voltage(100mS)	
24 Models	50 Vdc, max.
48 Models	100 Vdc, max.
Soldering Temperature	260°C, max.
(1.5mm from case 10sec max.)	

PHYSICAL SPECIFICATIONS	
Case Material	Nickel-coated Copper
Pin Material	Ø1.0mm Brass Solder-coated
Potting Material	Epoxy (UL94V-0 rated)
Weight	60.0g
Dimensions	2.00"x2.00"x0.40"

The information and specifications contained in this data sheet are believed to be correct at time of publication. However, **MOTIEN Technologies** accepts no responsibility for consequences arising from printingerrors or inaccuracies. Specifications are subject to change without notice. No rights under any patent accompany the sale of any such product(s) or information contained herein.







# MODEL SELECTION GUIDE

	INPUT	INPUT	Current	OUTPUT	OUTPU	Γ Current		
MODEL NUMBER	Voltage Range (Vdc)	No-Load (mA)	Full Load (mA)	Voltage (Vdc)	Min. load (mA)	Full load (mA)	EFFICIENCY @FL(%)	Capacitor Load(uF)
M40A-243R3S40	9-36	80	1598	3.3	0	10000	89	25000
M40A-2405S40	9-36	100	1893	5	0	8000	91	13000
M40A-2412S40	9-36	50	1925	12	0	3350	90	2300
M40A-2415S40	9-36	50	1904	15	0	2650	90	1500
M40A-483R3S40	18-75	60	799	3.3	0	10000	89	25000
M40A-4805S40	18-75	60	936	5	0	8000	92	13000
M40A-4812S40	18-75	30	963	12	0	3350	90	2300
M40A-4815S40	18-75	30	941	15	0	2650	91	1500
M40A-2412D40	9-36	60	1919	±12	0	±1650	89	±1200
M40A-2415D40	9-36	60	1962	±15	0	±1350	89	±750
M40A-4812D40	18-75	30	948	±12	0	±1650	90	±1200
M40A-4815D40	18-75	30	970	±15	0	±1350	90	±750

#### NOTE

- 1. For the Single output: Maximum output deviation is 10% inclusive of remote sense and trim. If remote sense is not being used, the +sense should be connected to its corresponding +OUTPUT and likewise the -sense should be connected to its corresponding -OUTPUT.
- 2. One load is 25% to 100% load, the other load is 100% load, the output voltage variable rate is within ±5%.
- 3. Measured with 20MHz bandwidth and 1.0uF ceramic capacitor.
- 4. Tested by minimal Vin and constant resistive load.
- 5. Tested by normal Vin and 25% load step change (75%-50%-25% of lo).
- 6. Measured Input reflected ripple current with a simulated source inductance of 12uH.
- 7. The remote on/off control pin is referenced to -Vin(pin2).
- 8. The M40A-40W series can meet EN55022 Class A With an external filter in parallel with the input pins .
- 9. An external filter capacitor is required if the module has to meet EN61000-4-4 and EN61000-4-5.
  - The filter capacitor Motien suggest: Nippon chemi-con KY series, 220uF/100V.
- 10. Exceeding the absolute ratings of the unit could cause damage.
  - It is not allowed for continuous operating.

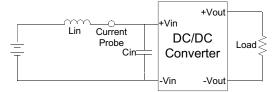
The models listed above is justfor standard type. If you need the special specification product, please contact our service member by telephone presented in shortform cover or e-mail to: sales@motien.com.tw



#### **TEST CONFIGURATIONS**

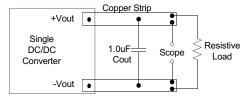
# Input Reflected Ripple Current Test Step

Input reflected ripple current is measured through a source inductor Lin(12uH) and a source capacitor Cin(47uF, ESR<1.0 $\Omega$  at 100KHz) at nominal input and full load.



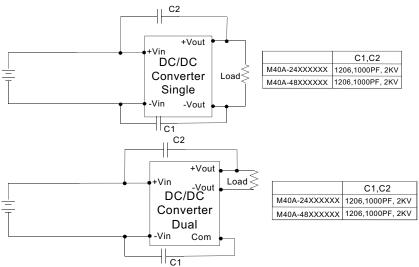
## **Output Ripple & Noise Measurement Test**

Use a capacitor Cout(1.0uF) measurement. The Scope measurement bandwidth is 0-20MHz.



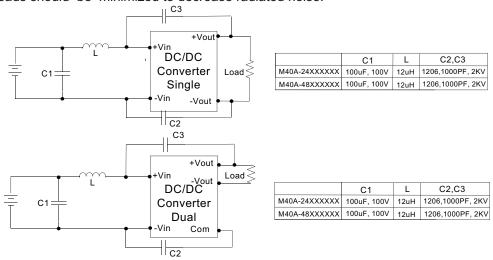
#### **EMI Filter**

Input filter components (C1,C2) are used to help meet radiated emissions requirement for the module. These components should be mounted as close as possible to the module; And all leads should be minimized to decrease radiated noise.



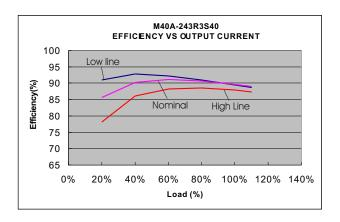
#### **EMI Filter**

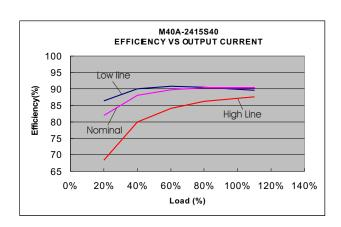
Input filter components (C1,C2,C3, L) are used to help meet conducted emissions requirement for the module. These components should be mounted as close as possible to the module; And all leads should be minimized to decrease radiated noise.

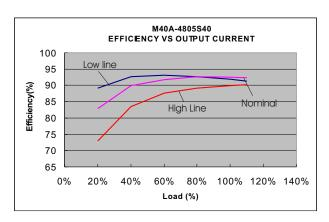


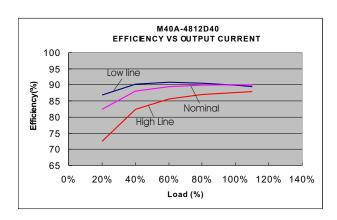
The models listed above is just for standard type. If you need the special specification product, please contact our service member by telephone presented in shortform cover or e-mail to: sales@motien.com.tw



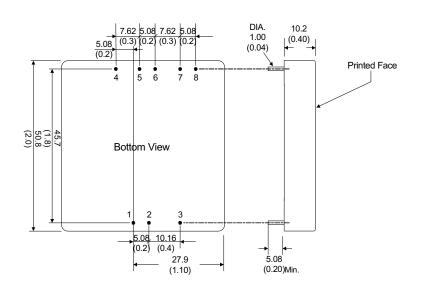








#### **MECHANICAL SPECIFICATIONS**



PIN CONNECTIONS			
PIN NUMBER	SINGLE	DUAL	
1	+Vin	+Vin	
2	-Vin	-Vin	
3	CTRL	CTRL	
4	-Sense	+Vout	
5	+Sense	Com	
6	+Vout	Com	
7	-Vout	-Vout	
8	Trim	Trim	

All dimensions are typical in millimeters (inches).

- 1. Pin diameter: 1.0 ±0.05 ( 0.04 ±0.002 )
- 2. Pin pitch and length tolerance:: ±0.35 (±0.014)
- 3. Case Tolerance: ±0.5 ( ±0.02 )

EXTERNAL OUTPUT TRIMMING				
Output can be externally trimmed by using				
the method as below. ( ) for dual output trim.				
Rtrim-up 7(7) ◀ 8(8) ◀	Rtrim-down 8(8) 4 6(4) 4			



ISO 9001 .ISO 14001 .IECQ QC080000

No. 9, Keji 2nd Rd., Tainan Technology Industrial Park, Tainan City 70955, Taiwan Tel: 886-6-384 2366 (Rep.) Fax: 886-6-384 2399

Website: www.motien.com.tw Email: sales@motien.com.tw

DRAWING: LIND A

APPROVED: